Search HP.com

## **HP Consumer Support**

# Motherboard Specifications, P4SD-LE (Yukon)

🔁 Print 🛛 🔁 Share

Contact HP

Motherboard specifications table

Motherboard layout and photos

Clearing the CMOS settings

## Motherboard specifications table

Form factor	ATX	
Processor brand	Intel Pentium 4	
Processor socket type	478	
Processor family	Intel Pentium 4 HT Northwood and Prescott processors	
Processor front side bus frequency	800/533 MHz	
Maximum approved processor	Intel Pentium 4 processor up to 3.40 GHz	
Chipset name	Intel 865	
Chipset "North Bridge"	Intel i865PE	
Chipset "South Bridge"	Intel ICH5	
Memory type	PC 2700 or PC 3200 DDR	
Memory sockets	4 DDR-DIMM	
Maximum Memory	2.0 GB (4 x 512 MB DDR-DIMMS)	
Graphics	None	
SATA connectors	2 Serial ATA-150 controllers support 2 SATA-150 disk drives	
Graphics configuration	Up	
Onboard graphics memory	None	
Graphics connector (AGP)	AGP 8x 1.5v slot	
TV-Out device	No	
Audio	Integrated AC97 v2.2 Audio	
AC'97 CODEC Device	Realtek ALC650	
Audio Jacks (Legend below )	2M (1F+1B), LI, LO, Headphone connector	
Ethernet 10/100 LAN supplier	Realtek 8101L	
Ethernet configuration	Integrated, Down	

Product (e.g. Deskjet D2680)
Question or keywords

### Tips

We are currently updating our customer support system and are unable to process your service order at this time Please check back after September 14th (10:00 AM MT) for your order status

Extend your warranty with HP Care Pack Services

Check out the HP Total Care Support Videos

### **Related support links**

**Check warranty status** 

Check repair order

#### **HP Support forums**

Find solutions and collaborate with others on the HP Support Forum

📲 Join the conversation

IE 1394 Front/Back Options	1F + 1B
IDE UDMA modes	2 x UDMA 100/66/33
Expansion slots (AGP/PCI/Exten)	1 AGP, 6 PCI
USB ports	Up to 8
USB Front/Back Options	Up to 4F + 4B
Serial, parallel, floppy, PS2 keyboard and mouse	1S,1P,1F,PS2 K+M
Available manufacturing options (Legend below )	ULE6

## Follow us




#### Back to top


Manufacturing options Legend		
	Legend	Meaning
8		8-Channel audio
A		Audio integrated on motherboard
C		External L2 cache on motherboard
E		1394 on motherboard
G		Graphics integrated on motherboard or in chipset
L		LAN on motherboard (Ethernet) P - PCMCIA slot
LI		Line In
LO		Line out
Μ		Microphone
M/G		Midi/Game
S		S3 power management support
S/0		Speaker
Т		TV-out on motherboard
U		Graphics card (Non integrated on motherboard)
W		Microsoft Windows XP
		hardware

## Motherboard layout and photos

## Figure 1: Photo of Motherboard



### Figure 2: View of back panel connectors



- 1 PS/2 mouse
- 2 Parallel port
- 3 IEEE 1394 connector
- 4 RJ-45 connector
- 5 Line in jack
- 6 Line Out jack
- 7 Microphone jack
- 8 USB 2.0 connectors
- 9 USB 2.0 connectors
- 10 Serial connector

#### Back to top


## **Clearing the CMOS settings**

The Clear RTC RAM (J19) jumper allows you to clear the Real Time Clock (RTC) in CMOS. It also allows clearing of date, time, and PC setup parameter memories in CMOS, by erasing the RTC RAM data. The onboard button cell battery powers the RAM data in CMOS, including PC setup information.


Back to top

CAUTION:Do not change any jumper setting while the PC is running. Damage to the motherboard may result.

- 1. Turn off the PC and unplug the power cord.
- 2. Move the J19 jumper cap from pins 2-3 (Normal) to pins 1-2 (Clear CMOS).



3. Keep the J19 jumper cap on pins 1-2 for 5-10 seconds, them move it back to pins 2-3.



- 4. Plug in the power cord and turn on the PC.
- 5. From startup press F1 to enter BIOS Setup and change any custom settings.

United States Mobile version

#### **About HP**

Contact us Newsroom Investor relations Living Progress Accessibility Events HP Labs Jobs

#### Social Media

Consumer support forum Enterprise business community Corporate blogs



#### **HP Partners**

Become a partner Find a reseller PartnerOne

#### **Customer Support**

Power cord replacement Download drivers Register your product Authorized service providers Training & certification Product recycling

Home | Email sign-up | Site map | Privacy | Cookies & ad choices | Terms of use | Recalls © 2014 Hewlett-Packard Development Company, L.P.

View mobile site